

## ADVISORY COMMITTEE ON INTERNATIONAL TRADE





Welcome, Chairman's Comments, and Review Minutes

Congresswoman Jennifer Kiggans

The Economic Impact of Virginia Exports

**International Trade Communication Strategy** 



Welcome, Chairman's Comments, and Review Minutes

#### **Congresswoman Jennifer Kiggans**

The Economic Impact of Virginia Exports

International Trade Communication Strategy



Welcome, Chairman's Comments, and Review Minutes

Congresswoman Jennifer Kiggans

The Economic Impact of Virginia Exports

International Trade Communication Strategy



## Economic Impact of Virginia Exports – 2022

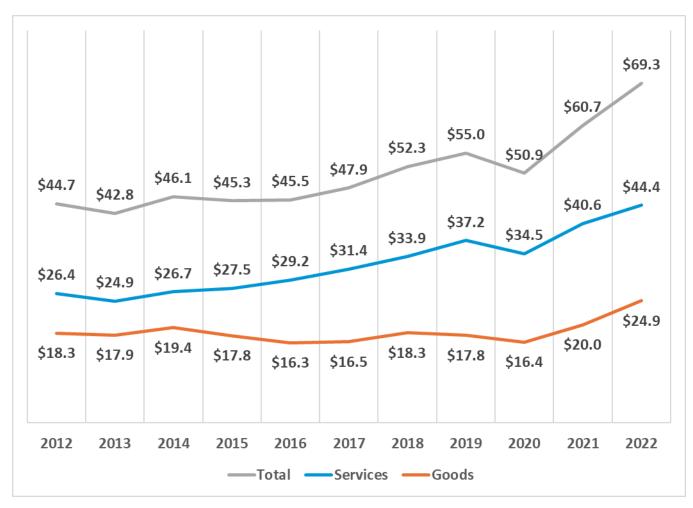
Prepared for
Virginia Chamber of Commerce
and
Virginia Economic Development Partnership

Scott Swan David Zorn

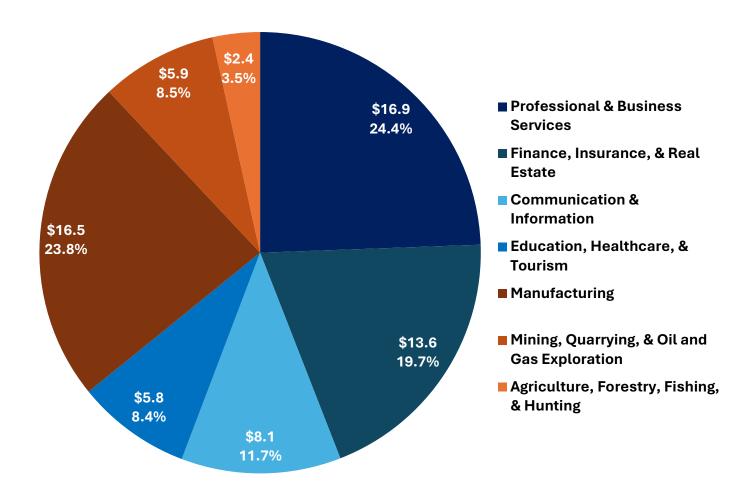




## Virginia Exports (billions)



## **Exports by Sector (billions)**



## Top-Ten Export Categories (billions)

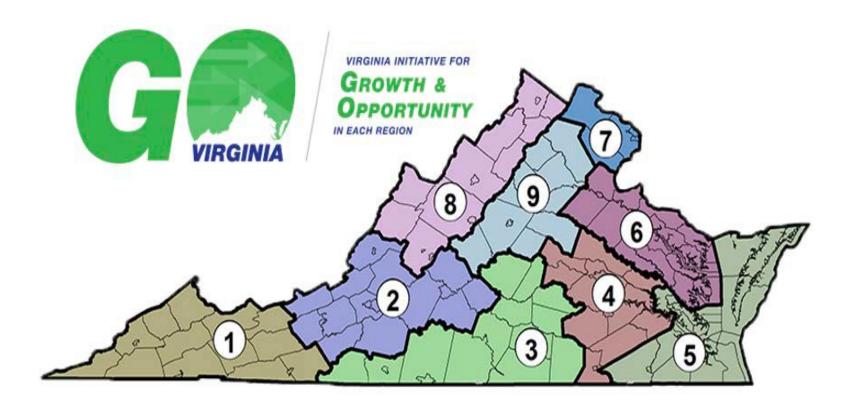
Description	Exports	% of Total
Management, Scientific, and Technical Consulting Services	\$13.9	20.1%
Licensing of Intellectual Property	\$9.4	13.6%
Coal Mining	\$6.5	9.4%
Software Publishers	\$5.1	7.4%
Non-depository Credit Intermediation	\$3.2	4.6%
Computing Infrastructure Providers, Data Processing, Web Hosting, and Related Services	\$2.6	3.8%
Resin, Synthetic Rubber, and Artificial and Synthetic Fibers Manufacturing	\$1.2	1.7%
Pulp, Paper, and Paperboard Mills	\$1.1	1.6%
Architectural, Engineering, and Related Services	\$1.1	1.6%
Semiconductor and Other Electronic Component Manufacturing	\$1.0	1.4%
Top-Ten Exports	\$45.1	65.1%

## Virginia's State Ranking

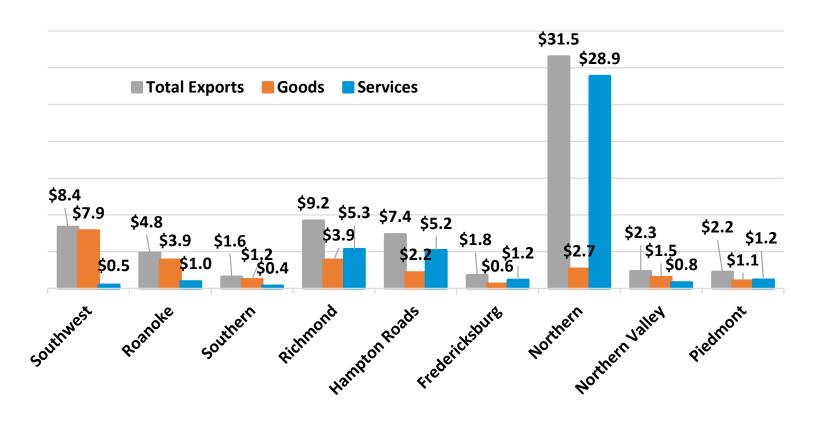
- Total Exports 14<sup>th</sup>
- Goods Exports 24<sup>th</sup>
- Services Exports 5<sup>th</sup>
- Exports % GDP 15<sup>th</sup>
- 10-Year Growth in Exports 10<sup>th</sup>



## **GO Virginia Regions**

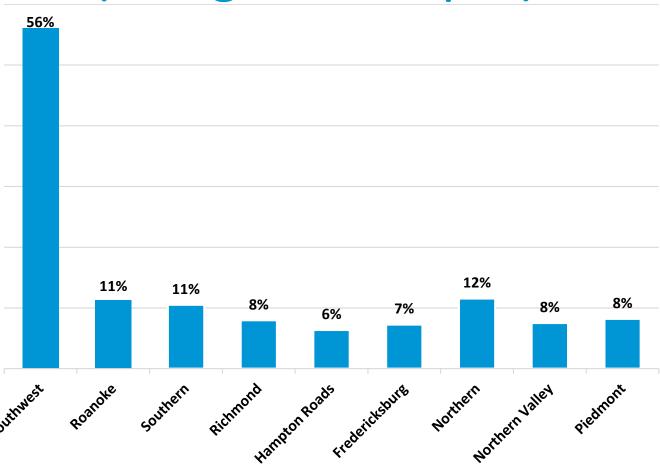


## GO Virginia Regional Exports (billions)



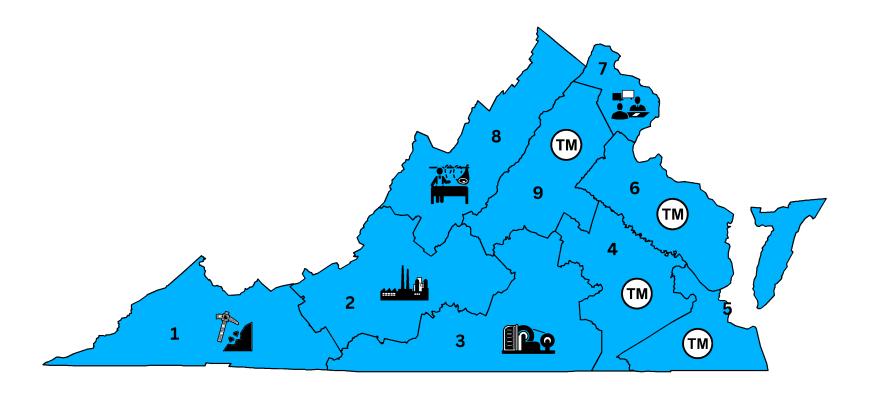


# Regional Export Intensity (% regional output)

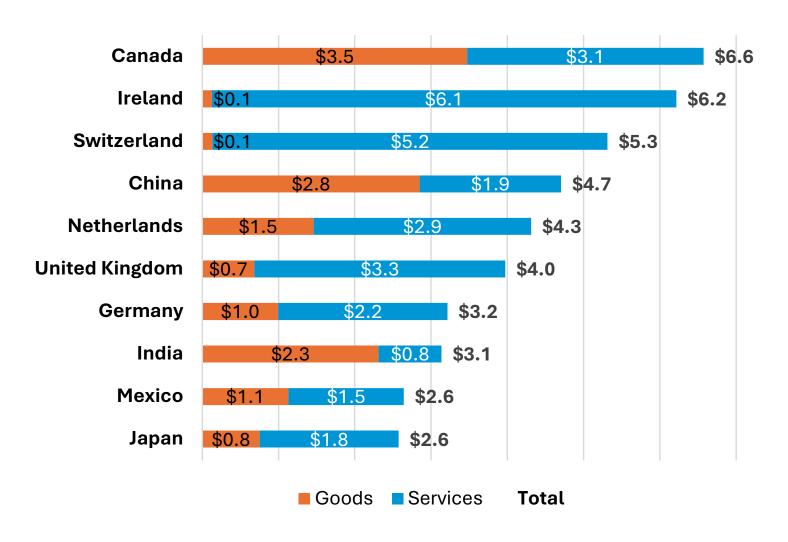




## **Primary Regional Exports**



## Virginia's Export Markets (billions)



## **Economic Impact of Exports**

- 316,000 total supported jobs
- \$88 billion total supported economic output
- 10.5% of gross state product
- \$1.5 billion local tax revenue
- \$2.0 billion state tax revenue



### **Interviews**

- "One of our strengths was an ability to experiment, to test opportunities versus seeing only risks.
   VEDP was very helpful in this."
- "...VEDP's connections through trade shows and trade missions was critical."
- "VEDP has helped us find the relevant, successful contacts and distributors...difficult to crack on our own. We lacked in-country distributors, which is a better model."
- "...VEDP's partnership is critical to finding (international) partners, contacting foreign officials, visiting countries, and changing attitudes through training. We would have had limited growth outside the US without VEDP."
- "We now better understand the opportunities ...through things like Virginia Chamber of Commerce forums, and a partnership with VEDP. It has been valuable."
- "...VEDP helped us manage these fears, create a plan, and move forward with solid partners."



## **Summary Analysis**

- <u>VEDP is a significant resource</u> with their many programs that were extremely valuable to small businesses who desire to export...they would not have attempted exporting without "essential" VEDP help. This view is so positive that several companies mentioned <u>paying to have further</u> <u>assistance</u> in exporting after their two years in the VALET program are completed.
- There is a real concern with their <u>lack of resources and time</u> that translate into their <u>fear in taking necessary risks</u>...there is a feeling among the firms that two years of experienced help may not be enough to launch a small company as a strong exporter. Many are still <u>overwhelmed</u> <u>by the challenges and threats</u>...suppressing the overall success of small exporters.



Welcome, Chairman's Comments, and Review Minutes

Congresswoman Jennifer Kiggans

The Economic Impact of Virginia Exports

**International Trade Communication Strategy** 

#### COMMUNICATIONS STRATEGY: INCREASE AWARENESS OF VIRGINIA'S EXPORT IMPACT

#### **Objective:**

Incorporate awareness of Virginia's trade program into VEDP's communications channels and target key stakeholders, including business leaders, policymakers, and media.

#### **Target Audiences:**

- Business Leaders: C-level executives, Site selectors, Virginia-based exporters, and Virginia-based companies interested in going global.
- Government & Policy Leaders: State and local officials who influence trade policy and economic development.
- Media & Thought Leaders: Journalists and economic analysts who can amplify the message.

#### **TACTICS**

## **CONTENT MARKETING**

- Create collateral and content for Virginia Economic Review
- Develop case studies focused on trade


## **PUBLIC RELATIONS & MEDIA OUTREACH**

- Cultivate trade and industry media to encourage coverage of Virginia's advantages for business
- Distribute VEDP-owned news releases, including VALET announcements

## **DIGITAL & SOCIAL MEDIA**


- Create content on LinkedIn and amplify Virginia Economic Review articles, regional highlights from "The Economic Impact of Virginia Exports" report, and export testimonials and case studies
- Continue the #TradeTuesday social media campaign every other Tuesday

#### HIGHLIGHTING TRADE IN VIRGINIA ECONOMIC REVIEW





AT THE SOURCE



#### HIGHLIGHTING TRADE IN CASE STUDIES



Client Success Stori

Resources

ts

Contact U

VEDP International Trade

Client Success Stories

Services

Resources

1

Contact Us



International Sales
Help Dilon
Technologies
Weather Domestic
Downturn

Dilon Technologies, Inc., in Newport News has developed and manufactured medical devices for more than 20 years. Its devices and systems are used for early disease diagnosis and surgical applications, primarily in the treatment of breast cancer. Dilon's groundbreaking products include the Navigator® Gamma Probe, one of the most widely used gamma probes for cancer surgery, and the CoPilot VL®, an innovative, affordable, portable video laryngoscope designed for ease in use in intubation and airway management. Its MarginProbe® technology helps identify tumors and provide more accurate margin assessment in surgeries, allowing surgeons to assess tissue in the operating room and reduce the need for follow-up procedures.

Dilon grew out of the Thomas Jefferson National Accelerator Facility, a U.S. Department of Energy National Laboratory in Newport News, also known as the Jefferson Lab. The company sells its products in 76 countries, with its largest markets in Canada, Japan, Australia, and Europe. Dilon has been expanding into Latin America and Central and Eastern Europe in recent years and uses VEDP trade services to overcome its biggest export challenge: identifying local partners.

Dilon's equipment is quite specialized, and many potential partners are smaller companies, some without a substantial online presence. Finding these partners can be difficult without physical local representation. Furthermore, the company's products must pass regulatory hurdles in each new country, necessitating the presence of a representative who understands local requirements and can translate reports into the local language and format. VEDP's local representation in key markets, with consultants in more than 85 countries, was a major help in navigating those steps.

To help identify these local partners, Dilon engaged VEDP's market research capabilities and used VEDP's Trade Show Program to fund participation in shows in Mexico and the United Arab Emirates. At Arab Health in Dubai, company representatives met with current and potential partners from the Middle East and Southeast Asia, while the shows in Mexico helped the company prove the market potential for its products in Latin America. Virtual trade shows offered a wealth of information on how Dilon could better differentiate itself in the marketplace.



Ceres Nanosciences Takes its Diagnostic Technology Global With VEDP's Help

Ceres Nanosciences, Inc., is a privately held company based in Prince William County's Innovation Park. The company's proprietary Nanotrap® particle technology improves diagnostic testing by enabling the capture, concentration, and preservation of low-abundance analytes from complex biological samples. In short, Nanotrap particles enable earlier, more accurate detection of diseases.

Ceres' technology has proven useful in an area that was in the news during the COVID-19 pandemic — monitoring wastewater for pathogens. In addition to the often-cited use cases of monitoring wastewater from dorms, correctional facilities, or wastewater treatment plants, Ceres' technology is used to monitor wastewater samples from airplanes to help trace the movement of diseases from country to country.



#### LEVERAGING EARNED MEDIA



STRENGTHEN THE SPIRIT OF VIRGINIA

**TOGETHER** 

### Virginia Companies Expand into Global Markets through Commonwealth's Trade Accelerator Program

**RICHMOND, VA** — Governor Glenn Youngkin today announced that 10 companies across the Commonwealth of Virginia are graduating from the Virginia Economic Development Partnership's Virginia Leaders in Export Trade (VALET) program, and 17 companies have joined the two-year program. VALET, which now has 412 graduated companies, assists Virginia exporters that have firmly established domestic operations and are committed to international exporting as a growth strategy.

"The VALET program provides an integral framework for Virginia businesses seeking growth into the global marketplace," said Governor Glenn Youngkin. "Congratulations to these organizations that recognize international trade is invaluable to Virginia's economy and are participating in this program to expand internationally."

**TOTAL REACH: 10,200** 









Prace Balancae

#### Virginia Companies Expand into Global Markets through Commonwealth's Trade Accelerator Program

January 22, 202

RICHMOND — Governor Glenn Youngkin today announced that 10 companies across the Commonwealth of Virginia are graduating from the Virginia Economic Development Partnership's Virginia Leaders in Export Trade (VALET) program, and 17 companies have joined the two-year program. VALET, which now has 412 graduated companies, assists Virginia exporters that have firmly established domestic operations and are committed to international exporting as a growth strategy.

"The VALET program provides an integral framework for Virginia businesses seeking growth into the global marketplace," said Governor Glenn Youngkin. "Congratulations to these organizations that recognize international trade is invaluable to Virginia's economy and are participating in this program to expand internationally."

The graduating companies are:

- · Conflict Kinetics (Fairfax County)
- Diamondback Toolbelts (Albermarle County)
- Enterprise Knowledge (Arlington County)
- Euro-Composites Corporation (Culpeper County)
- HUB Corporation (City of Roanoke)
- MATBOCK (City of Virginia Beach)
- Morcom International, Inc. (Loudoun County)
- Tax Analysts (City of Falls Church)
- TECHLAB, Inc. (Montgomery County)
- Turman Sawmill (Carroll County)

#### **VEDP'S SOCIAL MEDIA PRESENCE HAS GROWN SINCE FY18**

in	FY18	FY19	FY20	FY21	FY22	FY23	FY24	% Increase (FY18-24)
Followers	2,600	3,800	6,600	9,000	11,700	15,630	16,740	545%
Clicks <sup>1</sup>	360	2,400	3,000	5,200	9,000	18,146	5,300	1,372%
Interactions <sup>2</sup>	790	4,000	8,300	13,000	16,000	18,469	20,150	2,450%

#### **VEDP MAIN'S SOCIAL MEDIA METRICS FY2025 VS. FY2024**

in	Q1 & Q2 FY24	Q1 & Q2 FY25	% Increase
Followers	17,560	22,650	29%
Clicks <sup>1</sup>	1,970	3,150	60%
Interactions <sup>2</sup>	10,610	12,650	19%

<sup>&</sup>lt;sup>1</sup>Clicks indicate the number of clicks on a link in a social post

<sup>&</sup>lt;sup>2</sup>Interactions indicate the number of mentions, replies, likes, comments, and retweets/shares on a social post

<sup>&</sup>lt;sup>2</sup>Source: HubSpot, December 31, 2024

### PROPOSED CONTENT CALENDAR: EVERY 1<sup>ST</sup> AND 3<sup>RD</sup> TUESDAY FOR #TRADETUESDAY

Month	Content		
January	VALET Graduation		
	Virginia Economic Review Trade Highlight		
February	Company Highlight: Babylon Micro-Farms		
	Testimonial Video: Turman Group		
March	Company Highlight: Trex		
	Regional Highlights from the Export Economics Study		
April	Virginia Economic Review Trade Highlight		
	Testimonial Video: Aeroprobe & MELD		
May	World Trade Month – Benefits of Exporting		
	Economic Development Week highlighting VEDP International Trade		
June	Company Highlight: Sumitomo Machinery Corporation of America		
	Regional Highlights from the Export Economics Study		

#### SOCIAL MEDIA POST EXAMPLES

#### Virginia Economic Review #TradeTuesday Highlight

#### Virginia Economic Development Partnership

**VEDP** 22,998 followers 1w • 🕟

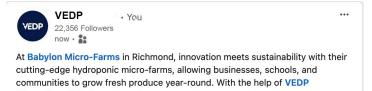
#TradeTuesday: From Amherst County to the Olympic podiums, T.R.U. Ball® / AXCEL® Archery has hit the bullseye in global markets! With support from VEDP International Trade, this Virginia company broke barriers in South Korea, securing elite sponsorships and global recognition. Read how smart strategy, family perseverance, and Virginia's trade programs helped AXCEL grow into a global leader in archery equipment. https://hubs.ly/Q031LTTM0 **Lynchburg Regional Business Alliance** 



Con Killeen Wells and 36 others

2 comments · 7 reposts

#### **Company Highlight: Babylon Micro-Farms**



International Trade, Babylon has expanded its reach to international markets including Canada, France, Ireland, Italy, and Switzerland. By exporting, Babylon Micro-Farms not only empowers communities to grow their own food, but also strengthens Virginia's economy and company growth.

Are you ready to take your business global? Learn more about Virginia International Trade: https://lnkd.in/eEhWmFuP



Like

Comment



Welcome, Chairman's Comments, and Review Minutes

Congresswoman Jennifer Kiggans

The Economic Impact of Virginia Exports

**International Trade Communication Strategy** 

## VEDP IS HOSTING VIRGINIA COMPANIES ON TRADE MISSIONS & TRADE SHOWS IN A WIDE VARIETY OF COUNTRIES AROUND THE WORLD IN 2025 AND 2026

Trade Mission <sup>1</sup>	Dates
Saudi Arabia & UAE	Feb. 9–14, 2025
Colombia	Mar. 10–14, 2025
Australia	Mar. 24–28, 2025
Brazil	Apr. 7–11, 2025
Turkey	Apr. 14–18, 2025
Sweden & Finland	May 12–16, 2025
Mexico	Sep. 22–26, 2025
Colombia	Oct. 20–24, 2025
Romania & Poland	Oct. 27–31, 2025
Australia	Nov. 10–14, 2025
Malaysia & Philippines	Nov. 12–18, 2025
Saudi Arabia & UAE	Feb. 1–6, 2026
India	Feb. 23–27, 2026
Sweden & the Baltics	Apr. 20–24, 2026
Chile & Peru	May 6–13, 2026
Kenya & Tanzania	Jun. 3–10, 2026

Trade Show <sup>1</sup>	Dates
IDEX (UAE)	Feb. 17–21, 2025
Winter Germany 2025	Feb. 24–28, 2025
LAAD (Brazil)	Apr. 1–4, 2025
GISEC (UAE)	May 6–8, 2025
Infosecurity Europe 2025 (UK)	Jun. 3–5, 2025
Paris Air Show (France)	Jun. 16–22, 2025
DSEI (UK)	Sep. 9–12, 2025
it-sa (Germany)	Oct. 7–9, 2025
AUSA (Washington, DC)	Oct. 13–15, 2025
Indo Pacific (Australia)	Nov. 4-6, 2025
Expodefensa (Colombia)	Dec. 1–3, 2025
Singapore Air Show	Feb. 3–8, 2026
Arab Health (UAE)	Feb. 9–12, 2026
Winter Germany 2026	Feb. 2026
Infosecurity Europe 2026 (UK)	Jun. 2–4, 2026
Eurosatory (France)	Jun. 15–19, 2026
Farnborough Air Show (UK)	Jul. 20–24, 2026

<sup>&</sup>lt;sup>1</sup>Virginia businesses pay a \$2,500 fee to VEDP to participate and are responsible for their own travel expenses.

## IN JANUARY, 17 COMPANIES JOINED THE TWO-YEAR VIRGINIA LEADERS IN EXPORT TRADE (VALET) PROGRAM

- Air-Tite Products Co., Inc.
- Caretaker Medical
- Ceres Nanosciences
- CMP Global, Inc.
- Electronic Development Labs
- Exotic Nutrition Pet Supply
- Fulcrum Concepts, LLC
- InBio
- Jody's Popcorn
- Kaléo
- MAG Aerospace
- Marine Acoustics
- Nedia Enterprises, Inc.
- Oransi
- Porvair Filtration Group
- Quokka
- Valcom



#### **EXPORTS FROM VIRGINIA ARE DOWN 2% FROM THIS POINT LAST YEAR**

Rank	Commodity	Export Value, Jan-Nov 2024 (\$)	Change 2023-2024 <sup>1</sup> (%)
1	Mineral Fuels	3.6B	-6
2	Plastics	2.0B	18
3	Mechanical Appliances	1.8B	-14
4	Electrical Machinery	1.7B	-17
5	Vehicles	1.3B	-3
6	Aircraft	930M	51
7	Scientific Instruments	784M	9
8	Oil Seeds	669M	-46
9	Wood	435M	7
10	Food Industries Waste	386M	-6
	Total Exports	20.1B	-2

<sup>&</sup>lt;sup>1</sup>This measure calculates the change in exports from January – November 2023 compared to January – November 2024. Source: IHS Markit, Global Trade Analytics Suite, 2-digit level

#### **EXPORTS FROM VIRGINIA IN A MORE DETAILED VIEW**

Rank	Commodity	Export Value, Jan-Nov 2024 (\$)	Change 2023-2024 <sup>1</sup> (%)
1	Coal Briquettes	3.6B	-6
2	Soybeans	580M	-49
3	Integrated Circuits	482M	-31
4	Tractors	472M	9
5	Polyamides	431M	20
6	Self-Adhesive Plastics	396M	17
7	Motor Vehicle Parts	395M	-10
8	Planes, Helicopters, and/or Spacecraft	388M	252,891
9	Civilian Aircraft, Engines	381M	-23
10	Military Wearing Apparel and Equipment	319M	136
	Total Exports	20.1B	-2

<sup>&</sup>lt;sup>1</sup>This measure calculates the change in exports from January – November 2023 compared to January – November 2024. Source: IHS Markit, Global Trade Analytics Suite, 4-digit level

#### IMPORTS INTO VIRGINIA ARE UP 20% FROM THIS TIME LAST YEAR

Rank	Commodity	Import Value, Jan-Nov 2024 (\$)	Change 2023-2024 <sup>1</sup> (%)
1	Mechanical Appliances	9.7B	33
2	Electrical Machinery	4.1B	25
3	Aircraft	3.1B	136
4	Special Classification Provisions	1.8B	242
5	Vehicles	1.7B	-28
6	Furniture	1.7B	13
7	Plastics	1.4B	7
8	Steel	1.1B	44
9	Scientific Instruments	950M	27
10	Toys, Games, and Sports Equipment	907M	-3
	Total Imports	37.5B	20

<sup>&</sup>lt;sup>1</sup>This measure calculates the change in imports from January – November 2023 compared to January – November 2024. Source: IHS Markit, Global Trade Analytics Suite

## VIRGINIA'S TOP EXPORT DESTINATION IS CANADA AND TOP SOURCE FOR IMPORTS IS CHINA

#### **Top Export Destinations**

#### **Top Import Sources**

Rank	Country	Export Value, Jan-Nov 2024 (\$)	Change 2023-2024 (%)	Rank	Country	Import Value, Jan-Nov 2024 (\$)	Change 2023-2024 (%)
1	Canada	3.2B	-4	1	China	5.3B	0
2	China	1.4B	-28	2	Mexico	3.5B	36
3	India	1.3B	-18	3	Canada	3.0B	18
4	Mexico	1.2B	7	4	Germany	2.6B	5
5	Germany	1.1B	18	5	United Kingdom	2.0B	85
6	Netherlands	884M	1	6	Japan	1.9B	120
7	Brazil	811M	4	7	Malaysia	1.9B	45
8	Belgium	673M	4	8	India	1.7B	3
9	Japan	647M	10	9	Vietnam	1.7M	19
10	United Kingdom	601M	-16	10	Italy	1.2B	1